



BASIC **SPECIFICATIONS**

BRICKWORK

Exterior Walls: Cement Imperial bricks to be used and finished in

> one coat scratch plaster, with one (1) coat undercoat and two (2) coats exterior acrylic paint to walls.

Windowsills, and other trim will be charcoal aluminium.

Interior Walls: Cement imperial bricks and finished in one coat

smooth plaster, with one (1) scraper coat and two (2)

coats pure acrylic paint.

Garages will only be bagged and painted.

2. WINDOWSILLS

Exterior: Plastered and painted. Interior: Plastered and painted.

WINDOWS

All windows will be charcoal aluminium as per developer's choice. All glazing specifications to be confirmed pending SANS 204 calculations. Window sizes on marketing drawings may need to be adjusted pending SANS 204 calculations.

4. DOORS AND DOOR FRAMES

Standard charcoal aluminium door with glass in Front door:

standard aluminium frame as per developer's choice.

Internal doors: Hollow core door in timber frame as per developer's

choice.

Sliding doors: Standard charcoal aluminium glass sliding doors in

standard aluminium frame. Specification SD 2121 as

per developer's choice.

Garage Door(s): Charcoal Zincalum sectional overhead garage door

with single motor.

ROOF TRUSSES AND COVERING

Prefabricated wooden roof trusses. Roof trusses:

Roof covering: Charcoal cement tile coloured or equal approved

(OEA) and insulation as per developer's choice.

6. FLOOR COVERING

hall and passage:

Kitchen, Lounge, entrance Floor tile will be as per Developer/Contractor's

sample board.

Bedrooms: Neutral Nordic Mood - Oak Vinyl.

Natural Nordic Mood - Oak Vinvl.

Neutral Nordic Mood - 60x60cm Soho Grey Matt Tile Bathrooms:

with tile skirting.

Natural Nordic Mood - 60x60cm Soho White Matt

Tile with tile skirting.

Showers: Grey mosaic tile with Dove Grey grout.

Patios: Cobble paving as per developers' choice.

Balcony: Ceramic tiles

BUILT-IN CUPBOARDS

Kitchen Cupboards: Neutral Nordic Mood - 16mm Iceberg White

> Melamine (Natural Touch Finish) and Jefferson Board (Linear Finish) with high impact edging and Black

Lip Handle.

Provision is made for a +- 950mm wide and 1800mm

high fridge opening (Double Door Fridge).

Natural Nordic Mood - 16mm Folkstone Grey

Melamine (Natural Touch Finish) and Jefferson Board (Linear Finish) with high impact edging and Brushed

Aluminium Lip Handle.

Water point to be supplied to the fridge in the

kitchen.

Kitchen top: Quality Engineered Stone:

Neutral Nordic Mood - Nixie Legacy Quartz (OEA)

Natural Nordic Mood - Stealth Legacy Quartz (OEA)

Bedroom cupboards: Neutral Nordic Mood:

> 16mm Iceberg White Melamine (Linear Finish) with high impact edging and Aluminium Lip

Handle.

Natural Nordic Mood

16mm Folkstone Grey Melamine (Linear Finish) with high impact edging and Aluminium Lip

Handle.

Bathroom Vanity: 16mm Jefferson Board (Linear Finish) with high

impact edging and Aluminium Lip Handle as per

developers choice.

18





8. SANITARY WARE

Type and colour selected by the Developer/Contractor.

Bathroom vanity as per developers choice. Basin:

Note: Vanities will only be fitted to en-suite and family bathrooms. Guest and staff quarter bathrooms to receive wall hung basin only.

Shower doors: Frameless glass to main house, Framed shower doors

to staff quarters as per developers choice.

Toilet and cistern: Close coupled dual flush toilet with soft closing seat as

per developers' choice.

Bath: Free standing white bath as per developer's choice.

Kitchen sink: Stainless steel double bowl underslung sinks as per

developers' choice.

Taps: Hansgrohe taps OEA as per developer's choice.

Hot water cylinder: Units A to F - 1x 200 Litre Solar geyser (3 PV panels

with control panel per Geyser) as per developer's

choice.

Units G to I - 2x 200 Litre Solar geyser (6 PV panels with control Panel per Geyser) as per developer's

choice.

Charcoal 125mm Seamless gutters with 75mm uPVC Rainwater goods:

downpipes painted as per house colour.

Garden taps: Two garden taps to be provided.

Washing machine: One point to be provided in the garage. (Units A to D)

One point to be provided in the scullery. (Unit E to I)

Dishwasher: One dishwasher point to be provided in the kitchen

(Units A to D)

One dishwasher point to be provided in the scullery

(Unit E to I).

9. ELECTRICAL INSTALLATION

Electrical installation will be as per the approved unit electrical plan.

10. TV ANTENNA

No TV antenna/ satellite dish supplied. Only one conduit and draw box will be fitted to living room and main bedroom.

11. LIGHT FITTINGS

Skimmed ceilings: LED down lights to be installed as per approved

lighting plan.

storey ground floors):

Concrete soffits (double LED White track lights to be installed

Garage: LED tube lights to be installed

Patios: LED Bulkhead

All lights are as per developer's choice.

Pendants: Only to be installed above kitchen island and

staircase (where applicable)

Neutral Nordic Mood - Bronze Glass Pendant Natural Nordic Mood - Smokey Glass Pendant

CEILINGS

Skimmed "Rhinoboard" with white Z profile Internal:

> cornices, painted with two (2) coats acrylic. 125mm thick 'Ecotherm' or similar approved insulation on all horizontal gypsum board ceilings where applicable. Insulation thickness may vary,

pending SANS 10400 -XA calculations.

No ceilings. Garage:

13. SOFFITS

Internal: Concrete with sealed joints, moulded cornices

and one (1) coat scraper coat and painted with

two (2) coats acrylic.

14. WALL TILING

Kitchen: 600mm between top and bottom kitchen

cupboards:

Neutral Nordic Mood - 30x60cm Bianco Gloss

Tile with white grout.

Natural Nordic Mood - 30x60cm Bianco Gloss Tile

with dove grey grout.

Scullery: Only 15cm stand-up splashback to match.

countertop

Shower: 60x30cm Matt White Tile up to ceiling height Vanities: 150x75cm White Metro Tile (OEA), no bevel

15. BATHROOM ACCESSORIES

The following accessories have been allowed for in each bathroom as per Developer/Contractor's choice:

- Toilet roll holder
- Towel ring
- · Matching towel rail in all bathrooms (not in guest

toilet)





16. KITCHEN FIXTURES

Oven & Hob: Stainless steel Bosch 60cm ceramic electric hob

with built in oven under counter as per developer's

choice.

Extractor: Stainless steel integrated extractor as per

developer's choice.

17. IRONMONGERY

Internal doors: To be fitted with standard two lever mortice locksets

as per developer's choice.

Door handles: Brushed stainless steel handles as per developer's

choice

External Doors: To be fitted with standard cylinder lock sets as

paper developers' choice

18. BRAAI/ PATIO

A built-in braai will be supplied at the patio area where allowed by the unit type with a light inside the braai as per developer's choice.

19. BOUNDARY WALL

Boundary wall will be as per Developer/Contractor's specification and plan. Road/POS facing garden/boundary wall built out of 140 mm cement maxi brick, scratch plastered and painted with one (1) coat primer- and two (2) coats paint. The side and back walls will be Vibracrete (except where the stand boundary is a development boundary. One (1) garden gate will be supplied as per developers choice.

20. HOUSE NUMBER

Will be a suitable type as per developer's choice.

21. LANDSCAPING AND GARDENING

Instant lawn (Kikuyu) will be planted to the front and back of the house, with paving as per plan. This may change due to specific ERF requirements.

22. FINISHES

The Purchaser hereby acknowledges and agrees that the choice of finishes limited to the range offered by the Developer/Contractor as per this Basic Specification and shall be subject to availability thereof, or a similar product may be substituted.

23. BUILDING STANDARDS

All construction procedures, and standards, will be in accordance with the requirements of the NHBRC and in line with the SANS 10400 XA regulations.


24. GENERAL

Barge/Facia boards: Fibre cement painted with one (1) coat primer-

and two (2) coats acrylic paint.

Skirtings: Skirting selected by the Developer/Contractor

and painted white.













NEUTRAL NORDIC MOOD

Scandinavian Inspiration

This mood embodies a sense of minimalism and contemporary elements. It combines a comfortable warmth with clean-lined simplicity—uniting in a way that is practical, unfussy, and timeless.

Wall Cabinets ---- Iceberg White Melamine elegant, timeless.

pops of colour can be even more impoctful next to white cabinetry because of the sharp contrast, so a colour palette can be easily understood.

> ----- 30x60 Bianco Gloss Tile a glossy finish will help bounce light around, and can give the illusion of a larger space.

> > Counter Top

White Track Lights modern lines



20mm Legacy Quartz Nixie light multitonal fleck or grain counter tops give the surface a subtle natural richness.



Bronze Pendant

softly flecked or grainy counter tops work well paired with brass accents, such as a bronze contemporary light.

Floor Units

Handles

Splashback

infusing some approachable character to ensure for a more 'homey' feel.

Floor Tile 60x60cm soho grey matt with grey grout to match.



Extractor Hood integrated.



Sanware 60cm Ceramic Electric Hob underslung sink and hansgrohe mixer.



Bosch Oven 60cm built-in oven





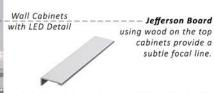


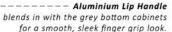


NATURAL NORDIC MOOD

Scandinavian Inspiration

This mood incorporates warm, functional and minimalistic features whilst still providing a sense of coziness and comfort. Its earthy tones are highlighted by natural textures.





---- 30x60 Bianco Gloss Tile a glossy finish will help bounce light around, and can give the illusion of a larger space.

Counter Top

White Track Lights modern lines



20mm Legacy Quartz Stealth light multitonal fleck or grain

counter tops give the surface a subtle natural richness.





Bronze Pendant

softly flecked or grainy counter tops work well paired with brass accents, such as a bronze contemporary light.



Handles

Splashback

---- Folkstone Grey

infusing some approachable character to ensure for a more 'homey' feel.









Bosch Hob

Sanware 60cm Ceramic Electric Hob underslung sink and hansgrohe mixer.





60cm built-in oven

